INTRODUCING
OUR NEW COLOURS
AND TEXTURES

## 10PFORM®

# CREATIVE WORKTOP SOLUTIONS



Lasting beauty that won't cost the earth.

**TOP SHAPE+** 

The ultimate square edged worktop.

TOP PLUS++

Innovative design, superior quality, postformed worktop.

**TOP Contract** 


Value range worktop.

We have searched the world to bring innovative products to you









#### **Contents**

#### Laminate Fights Back

An Introduction.

TopContract

**TOP Contract** 

Value range worktop.

TopPlus++



Innovative design, superior quality postformed worktop.

TopShape++



The ultimate square edge worktop.

**TopWood** 



Lasting beauty that won't cost the earth.

## Upstands, Backsplashes & Other Accessories

Extras that make a difference.

#### Our Textures

Visualise the diverse range of worktop textures available from Topform.

#### Caring for your Worktop

Care and Maintenance advice from the experts.

#### Our Colours at a Glance

A quick reference description of all the colours available from Topform.

#### Our Product Matrix

Find your chosen worktop's specification in our product matrices.



We like to call this new range - Worksurface Solutions as we have tried to improve on the traditional image of postformed worktops.

Our "Worksurface Solutions" are presented with many new textures and designs not seen on the Irish market or indeed any market before. We have a new ridged texture for woodgrains that offers a new vibrancy to the product, while our new slate texture makes several of our stone effect worktops look more and more realistic. of laminate based worksurfaces, to make them more attractive to our customers. We kept searching and innovating until our customers choose our product as first choice and not just on price alone. We are pleased with the result when we hear our customers saying "that's not laminate, is it?" Or "this is what I want for my kitchen". This challenge forced us to establish new trading partners for laminate where new patterns or surface textures were not available before. It enables us to use these materials in innovative ways offering much greater choice than ever before.


## LAMINATE FIGHTS BACK

Topform took up the challenge to radically change the nature of traditional worktops. Our customers were telling us that they preferred Granite to laminate and were voting with their feet. We decided at Topform to start an initiative we call "Laminate Fights Back" – This imposed on us the obligation to seek out new materials and designs that radically change the look and feel

Laminate has many excellent qualities and we are working to bring these forward to our customers in a new and fashionable way. No other worksurface offers such trouble free use for the customer. We start our most competitive offer with our TOP Contract range of four designs where our pricing strategy is simply to offer the most competitive offer to the market. These worktops are well manufactured with a wrap-under profile and are suitable for bulk or contract use.

Our TOP PLUS++ range has gained in popularity to become the largest range in the market. This year we are offering new technology which enables us to bend gloss and heavy texture laminates and manufacture on to our tight TopPlus++ profile. All TopPlus++ postformed worktops are now offered on the popular tight radii profile. We retain our unique moisture prevention seal on the underside of the profile.

The innovations for this range include two glass textured worksurfaces never used before. This product is complimented with matching upstand and backsplash to complete a very new look for kitchens. This is a very competitive new way of getting a "glass" look. You might like to try this product in TOP SHAPET+ with a new two tone edging making the product look squarer.





Why not complete the whole look by selecting a backsplash to match your worktop colour available in some of our most popular designs.

We have increased the size of upstands from 150 mm to 180 mm in response to many customers who would also like to use this piece for kicker boards and various infill panels.

New patterns like Ebony, Ocean Wood, Light and Dark Olive are introduced in response to new trends in wood products to look more washed, reused or re-cycled. These new patterns are stunning.

Natural woodgrains are represented in Warm Oak. This worktop works well with painted or cream kitchens bringing a soft feel to the overall design.

changes. We have more than doubled the number of patterns and designs. Our very best product is represented here with many new innovative textures and new designs. You will note the careful selection of matching edging for TopShape++ where even the ridged textured worksurface has a matching ridged edging.

We have brought Gloss into TopShape++ with the introduction of the two glass effect patterns, along with Emperador and the ever popular Andorra.

Why not avail of our customised service for TopShape++. We can make to your own specific size and design within short lead times and to a reasonable budget.

is offered in 5 species from our quality wood supplier. As you would expect these woods are ethically managed while being competitively priced. It is important to note that all TopWood timber tops are manufactured specifically for kitchen worktops. The difference is in the jointing system employed to give a life time of carefree and hassle free use. It is important to use our recommended oil and brackets for your warranty and peace of mind.

"Laminate Fights Back" is our way of expressing our challenge to produce the best worktops in the world with a range of quality selected materials in design and textures.

We hope that you will support our efforts and select our products for your kitchen designs.

FREE phone **1800 947 000** 

WE ARE NOW PRODUCING
AMONG THE BEST
QUALITY WORKTOPS
IN THE WORLD



New Topform: Helpful, Smart, Imaginative

We make worktops for the home: We produce some of Ireland's best known kitchen worktops:





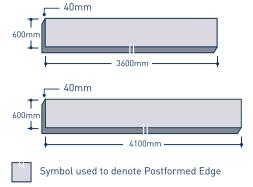




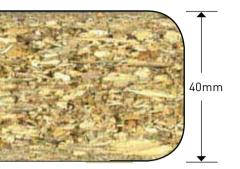
#### **Worktop Sizes**

\*Nero Granite also available in 4100mm lengths





The TopContract Profile




Want to order your very own TopContract worktop today?

Go to page 46 for more details!

#### **TOP Contract**

#### **Specification**

- Single postformed edge
- Laminated on top with high quality laminate
- Melamine foil backing
- Furniture grade chipboard core
- Available in 4 colours
- 40mm nominal thickness
- Available in 3.6m lengths (Nero Granite also available in 4.1m lengths).
- Wrap under profile





#### Value range worktop

If you need an affordable kitchen worktop, then **TOP Contract** is the answer for you. The beauty about this range of standard laminate worktops is that while ...

## ... it may be competitively priced it is also high in quality!

TopContract is manufactured using some of the highest quality laminate and furniture-grade chipboard available in the world today. Available in 4 colours, TopContract will complement any kitchen.

TopContract is a reliable and cost effective work surface, available in a 40mm wrap under profile.

For more information about where to get your hands on a TopContract worktop today, contact our sales office on:

FREE phone **1800 947 000** 







### TOP PLUS++

## Innovative design, superior quality, postformed worktops

#### + a whole lot more...'

We call it **TOP PLUS++** because it has features of a standard postformed worktop PLUS the addition of a whole list of premium added benefits and specifications.

- + Innovative back edge seal
- + PUR adhesive front edge seal
- + Edging strip
- + Branded backing
- + A whole lot more.

TopPlus++ is specified and manufactured as the "Best Worktop in the World" combining the best of materials and the most technically advanced manufacturing equipment and processes.

## We have gone to the ends of the earth to select the very latest materials and textures for you......

Select from our standard widths or have a worktop custom made to your own special size...... all within a week. Topform offer standard sizes but we can make any worktop width you desire for that special piece just for your unique solution.

Upstands are now made a special size of 180 mm for those of you who wish to use the same colour for kicker boards or infill panels.

Why not complete the whole look by selecting a backsplash to match your worktop colour available in some of our most popular designs.



To learn more about TopPlus++ contact our sales office on:








#### The TopPlus++ Unique Profile

Designed to minimise the illusion of concavity by edge shadows.

#### The TopPlus++ Drip Seal

Our innovative drip resistant seal provides invisible lifelong protection to your worktop







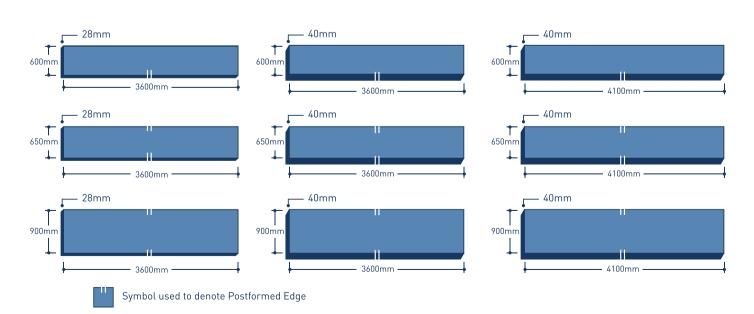
#### What makes TopPlus++ worktops so special?

- Available in stylish 'wrap-under' profile
- Innovative drip resistant seal
- Back edge seal
- Laminated on top with high quality, high pressure and hard wearing laminate
- Melamine foil backing
- Available in 28mm & 40mm nominal thickness- see matrix for available sizes
- Available in 3.6m & 4.1m lengths

Want to order your very own TopPlus++ worktop today?

Go to page 47 for more details!

#### **TOP PLUS++** Worktop Sizes





# Our TopPlus++ colours have been specifically selected to reflect the latest trends in fashion and interiors. **Travertine Worktop** Available in both the TopPlus++ & TopShape++ range.



#### Dark Walnut Texture: Pearl

#### TOP PLUS++

#### **Express Range**

The TopPlus++ Express range of 8 colours and upstands are available ex-stock in Topform for your convenience.

See matrix on page 47 for available sizes.









Polar White

Luxor

Our TopPlus++ colours have been specifically selected to reflect the latest trends in fashion and interiors.


























Dark Olive Texture: Pear

Light Olive Texture: Pear






4100mm lengths only













## **TOP SHAPE+**

#### The ultimate square edged worktop.

This product range comes in a standard kitchen worktop format and in a range of pre-sized, pre-packaged shapes ready for ease of use in your own custom design. As a result we call this range TopShape++.

.... We have succeeded in creating a work surface solution that changes the face of Kitchen design.

**TOP SHAPE++** is a truly unique, flexible and innovative product. These ready-to-go, pre- packaged and stylish worktops will make your kitchen designs come true.

Why not avail of our custom-make service and complete the look with our matching upstand and matching backsplash.

There is no better worktop design or specification in the World.....

FREE phone **1800 947 000** 

#### Rip 'n' Fit no need for edging.

Experience the remarkable versatility of this unique product.





#### **Square Edge Profile**





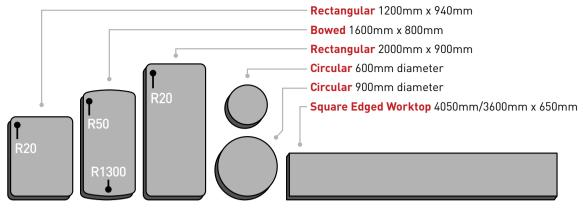


Featuring a contemporary square-edge profile, TopShape++ worktops are edged on all four sides and laminated both top and bottom with the same high quality laminate. This guarantees a seamless finish every time.

TopShape++ is an off-the-shelf solution that is ready to go. Installation is quick and easy and does not require any on-site finishing. TopShape++ will revolutionize your kitchen designs.

#### What makes TopShape++ Shapes so special?

- Ready-to-go from stock.
- Laminated on both sides with heat, water and scuff resistant laminate.
- 'Square Edged' profile. Edged with polypropylene edging on all four sides to match surface colour and texture.
- · Furniture grade chipboard core.
- No exposed surface areas.
- 40mm nominal thickness.
- Individually packaged with storage, transportation and promotion in mind.
- Customised individual pieces available.



All shapes available in 40mm thickness



### Great Shapes from Topform

#### **TOP SHAPE+ + Shapes Available**

Our 6 shapes shown in diagram above are chosen for their adaptability and flexibility in integrating into a living kitchen environment.

#### **TOP SHAPE+ + Custom Shapes**

Customised individual pieces and upstands are also available. Please see matrix on page 46 for details

All TopShape++ square edged pieces available ex-stock. Please see matrix on page 46 for details.

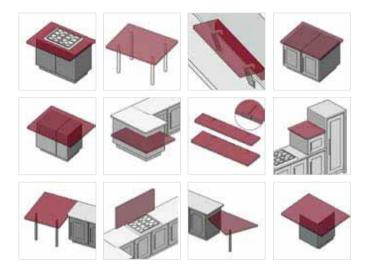




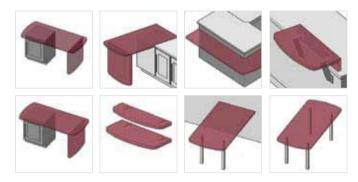
#### **TOP SHAPE++ Use Options**

#### **Endless Creative Solutions**

#### **Rectangular Shape**



#### **Bowed Shape**



#### **TOP SHAPE+ + Use Options**

Ideas for use are endless. Whether you wish to revamp or update your existing kitchen, increase your work surface area, or create a new contemporary kitchen, TopShape++ is the creative solution for you.

#### **Square Edged Worktop Shape**




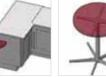






#### Circular Shape











#### **TOP SHAPE++ Use Options**



## Utilise your off-cuts for shelving

Use TOP SHAPE++
in a Multitude of
New & Creative ways








#### TOP SHAPE++ Jointing Worktops

Follow the steps illustrated to achieve the perfect join of your TopShape++ worktop pieces.

- Offer one length up to another ensuring that full contact is made between two lengths and that positioning is exactly as you intend once lengths are joined.
- 2. Carefully and lightly mark with a sharp pencil where two lengths meet.
- 3. Using a square edge and a new bladed carpenters knife, carefully cut through the TopShape++ polypropylene edging at 45 degrees.
- 4. Peel away the edging to reveal the chipboard core, starting at the bottom inside edge, which will not be seen later. Cut out for dog bolts and biscuit joints, apply wood glue, insert biscuits.
- 5. Join counters with a gentle force taking care not to damage edging.





#### **TOP SHAPE+**








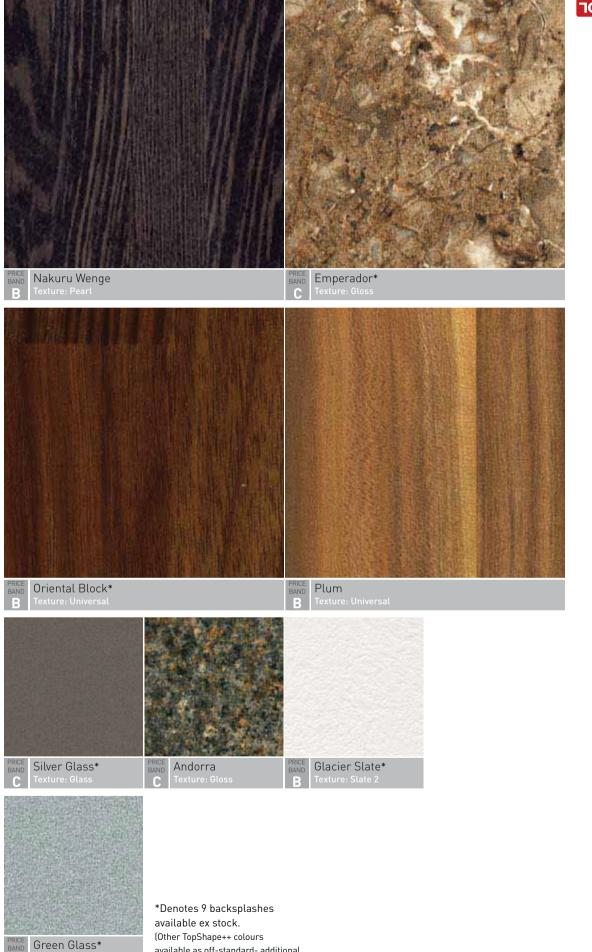
Blizzard Etchings

Caf**é** Imperial









(Other TopShape++ colours available as off-standard- additional price and lead time applies).






## Lasting Beauty that won't cost the earth

To create a natural, authentic look in your kitchen, choose TopWood, our solid wood worktop.

It is important to note that all **TOP (DOCK)** timber tops are manufactured specifically for kitchen worktops. The difference is in the jointing system employed to give a life time of carefree and hassle free use. It is important to use our recommended oil and brackets for your warranty and peace of mind.

FREE phone 1800 947 000



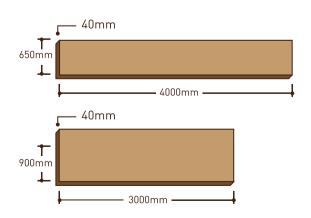




### What makes TopWood worktops so special?


- Quality solid wood.
- Sanded to 100 grit.
- Sourced from renewable forests.
- Available in 4000mm x 650mm and 3000mm x 900mm.
- Square edge profile.
- 40mm thick.
- Suitable for a wide range of installations.
- Hygenic, suitable for safe preparation of food.

#### **TOP** (NOO) Worktop Sizes















Zebrano

American Walnut





Light Steamed Beech

# **TOPFORM®**

# Upstands, Backsplashes & Accessories

At Topform, we are dedicated to providing our customers with the full kitchen design solution. Innovative use of upstands, backsplashes and offcuts can dramatically improve the aesthetics and functionality of your new kitchen design.







Laminated backsplashes are available in matching complimenting colours and are ideal for areas behind the sink or hob. The added visual appeal of a well chosen backsplash can be a great finishing touch to your kitchen design.

### **Backsplash Sizes**

3000mm x 1200mm x 8mm (nominal thickness)

#### **Specification:**

- Laminated face
- Scarified balancer
- 6mm MDF
- Square cut- no edging

### **Upstand / Kicker Board Sizes**

3600mm x 180mm x 18mm

### **Specification:**

- Laminated face
- 18mm chipboard core
- SPF on one long side
- No edging

Our world class manufacturing techniques ensure that all our laminated worktops are perfectly edged. Whether your worktop is postformed or square edged, you can rely on the consistant quality of Topform.



### Danish Oil

Danish oil is specially formulated to penetrate deep into your solid wood worktop. It helps to preserve your worktop and dries to a hard, water resistant non-sticky finish.

### **Countertop Magic**

Countertop Magic cleans and polishes all countertop surfaces including laminates, granite and solid surfaces. It leaves a clear protective shield that repels dirt and liquids, preventing stains and making routine cleaning easier.

### **Fixing Brackets**

Use these heavy duty brackets for fixing worktops to unitry and walls, allowing for natural movement in the worktop.





### The Topform Worktop Jig

Custom designed for the best joints in your worktop. This jig has many other built-in additional features.

### **Edging**

Additional matching edging can be purchased, which then allows you to cut tops to size and get creative. Easy to bond, the edging can be used with offcuts in a multitude of ways to create your unique kitchen design.


For further information on upstands, backsplashes and accessories:

FREE phone 1800 947 000



All laminate colours by Topform are identified by texture throughout the brochure. The range of textures available from Topform reflect our commitment to providing you with choice and quality when it comes to choosing a new worktop.

We have searched the world to bring innovative products to you...





## Caring for your Worktop

**TOP Contract** 

**TOP PLUS++** 

**TOP SHAPE+** 

### How to care for your laminated work surface.

The following is a Care & Maintenance Guide only. The information presents the most effective ways of fitting and caring for your worktop. The warranty is only valid if guidelines as described are followed.

### Things to do and things to avoid

	Things To Do	Things To Avoid
HEAT	To prevent damage from hot objects, use heat resistant mats on the surface of the worktop. Always use ashtrays for cigarettes.	Never place objects from the oven or hob directly onto the laminate surface since this may lead to blistering. Care should also be taken with hot irons and cigarettes.
SCRATCHING	Always use a chopping board for preparing food.	Some crockery items, kitchen utensils and other objects sliding across your worktops will produce fine scratches in the laminate.  Try to avoid sliding rough based objects across the surface. Never cut foodstuffs directly on the laminate surface.
MOISTURE	Wipe spilt liquids away from joints and cut-outs immediately. Ensure that all inset appliances are properly sealed with a suitable waterproof silicone sealant.	Moisture will not harm the laminate surface itself but it is advisable to wipe away any spillages as soon as possible. The critical areas are around joints and cut-outs.

### **CAUTION HEAVY:**

Please use the appropriate safety clothing and lifting equipment.

Protective gloves must be worn whilst handling worktops.

### Cleaning:

General cleaning of the surface requires only a damp cloth & a mild detergent or non abrasive cleaner diluted in warm water. Some strong chemicals, dyes and fruit juices may harm your TopContract, TopPlus++ & TopShape++ work surface.

In the event of spillage always wipe up, rinse & dry the area thoroughly. Do not leave liquids lying on the surface. They may seep through a joint and affect the core board.

Note: Prolonged contact with some PVC aprons may promote premature wear of the work surface. Abrasive scouring powders, creams and even polishes should all be avoided.

#### Wear Resistance:

TopContract, TopPlus++ & TopShape++ worktops provide a hard wearing surface. However, the surface will be damaged by scratching of sharp knives or other sharp utensils. It is recommended that a cutting board or protective mat be used when using such implements.

### TOP (WOOD

# How to care for your solid wood work surface.


Our solid wood worktops from the TopWood range are easy to maintain and easy to repair. Minor scuffs and abrasions can be easily sanded and finished with danish oil.

### Lifetime Warranty:

Topform worktops have a lifetime warranty against manufacturing defects. The manufacturer undertakes to make good by repair and/or replacement (at its own discretion) any worktop shown to have failed by any reason of defects in design, materials or workmanship. This warranty is subject to fair wear and tear and providing that the installation, care and maintenance instructions have been followed and that the product has been properly used for its intended purpose. The worktop warranty becomes void once the postform edge is cut off. This undertaking is in addition to the consumers' statutory rights and does not affect those rights in any way. This warranty covers domestic installations only. No claims for replacement costs will be entertained if the worktop is not fully inspected before fitting.



### **TOP Contract**









3600mm lengths Nero Granite Sandstone

Greystone Stratos Beige

### 4100mm lengths

Nero Granite

### TOP PLUS++

### **Express Range**

Worktops and upstands available Ex-Stock for your convenience.



Harvest Etchings





**3600mm lengths** Harvest Etchings

Graphite Melange Black Granite Glossy









4100mm lengths Dark Walnut Light Walnut

Travertine Crystal Black Tawny Granite







### **TOP SHAPE++** See product matrix on next page for sizes available.



## TOP (WOOD)

See product matrix on next page for sizes available.





### **TOP Contract**

			Price Band			3600mm x 28mm			00m 40m	4100mm x 40mm		
Colour	Texture	A		С	600mm SPF		900mm DPF	600mm SPF		600mm SPF		900mm DPF
Greystone	Pearl	•						•				
Nero Granite	Crystal	•						•		•		
Sandstone	Pearl	•						•				
Stratos Beige	Pearl	•						•				

### TOP WOOD

Species	4000mm x 650mm x 40mm	3000mm x 900mm x 40mm	Danish Oil	Shrinking Brackets
American Walnut	•	•	•	•
European Oak	•	•	•	•
Iroko	•	•	•	•
Light Steamed Beech	•	•	•	•
Zebrano	•	•	•	•


### TOP SHAPE++

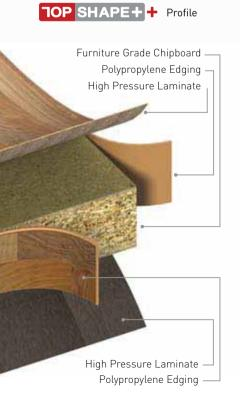
<ul> <li>Standard stock</li> </ul>														=
<ul> <li>Optional extra - add lead time and price</li> </ul>			Pric Ban		Worktop	Worktop	Upstand/ Kicker Board	Backsplash	Rectangular Shape	Circular Shape	Circular Shape	Rectangular Shape	Bowed Shape	Additional Edging
Colour	Texture	A	В	С	4050mm x 650mm x 40mm	3600mm x 650mm x 40mm	3600mm x 180mm x 18mm	3000mm x 1200mm x 8mm	2000mm x 900mm x 40mm	600mm x 40mm	900mm x 40mm	1200mm x 940mm x 40mm	1600mm x 800mm x 40mm	5M
Andorra	Gloss			•		•	•	0	0					•
Blizzard Etchings	Etchings			•		•	•	0	0	•	•	•	•	•
Café Imperial	Universal		•			•	•	0	0	•	•	•	•	•
Cosmic	Slate 2		•		•		•	0	•					•
Dark Walnut	Pearl		•		•		•	0	•	•	•	•	•	•
Ebony	Ridged		•		•		•	•	•					•
Emperador	Gloss			•		•	•	•	0					•
Flagstone	Slate 2		•		•		•	•	•					•
Glacier Slate	Slate 2		•		•		•	•	•					•
Graphite Melange	Sparkle		•			•	•	0	0	•	•	•	•	•
Green Glass	Glass			•		•	•	•	0					•
Harvest Etchings	Etchings			•		•	•	0	0	•	•	•	•	•
Light Walnut	Pearl		•		•		•	•	•	•	•	•	•	•
Luxor	Sparkle		•			•	•	0	0	•	•	•	•	•
Nakuru Wenge	Pearl		•		•		•	0	•					•
Ocean Wood	Ridged		•		•		•	0	•					•
Oriental Block	Universal		•		•		•	•	•					•
Plum	Universal		•		•		•	0	•					•
Silver Glass	Glass			•		•	•	•	0					•
Travertine	Universal		•		•		•	0	•	•	•	•	•	•
Warm Oak	Woodgrain		•		•		•	•	•					•

The company reserves the right to change specifications at any time without notice. Every effort has been made to achieve faithful representations, but due to printing limitations, discrepancies may occur.

For further information FREEPHONE 1800 947 000







TOP PLUS+ +								Wo	rkte	ops	Accessories				
Standard stock			Price			3600mm			00n		41	00m		Upstands/	
o Optional extra - additional lead time and price will apply		Band			x 28mm			x 40mm				40m		Kickerboard	Backsplash
		A		С			900mm DPF	600mm SPF			600mm SPF			3600mm x 180mm x 18mm	3000mm x 1200mm x 8mm
Colour	Texture				9		6	9		8	9	99	06		
Andorra	Gloss			•	•	•	•	•	•	•				•	0
Angola	Gloss			•	•	•	•	•	•	•				0	0
Aubergine Gloss	Gloss			•	•	•	•	•	•	•				0	0
Baltic Granite	Pearl		•		•	•	•	•	•	•	•	•	•	0	0
Black Granite Glossy	Gloss			•	•	•	•	•	•	•				•	0
Black Slate	Slate 1			•	•	•	•	•	•	•				0	0
Blizzard Etchings	Etchings			•	•	•	•	•	•	•				•	0
Blocked Beech	Universal		•								•	•	•	0	0
Brown Granite	Pearl		•		•	•	•	•	•	•				0	0
Café Imperial	Universal		•		•	•	•	•	•	•				•	0
Cashmere Stone	Universal		•		•	•	•	•	•	•				0	0
Chocolate Riverwash	Riverwash			•	•	•	•	•	•	•				0	0
Cisse Stone	Universal		•								•	•	•	0	0
Cosmic	Slate 2										•	•		•	0
Crystal Black	Crystal														0
Dark Olive	Pearl		•								•	•	•	0	0
Dark Walnut	Pearl		•						•		•		•	•	0
Desert Slate	Slate 1			•					•					0	0
Drumlin	Universal		•	•	•		•		•					0	0
			•		•	•	•	•	•	•				-	-
Ebony	Ridged		•								•	•	•	•	•
Emperador Gloss	Gloss Slate 2		•	•	•	•	•	•	•	•				•	•
Flagstone Flame Slate	Slate 2			•				•	•	•				0	0
				•	•	•	•	•	•	•				0	0
Forest Black	Slate 2		•								•	•	•		
Glacier Slate			•								•	•	•	•	•
Graphite Melange	Sparkle		•		•	•	•	•	•	•				•	
Green Glass	Glass			•	•	•	•	•	•	•				•	•
Harvest Etchings	Etchings			•	•	•	•	•	•	•				•	0
Honey Granite	Pearl		•		•	•	•	•	•	•				0	0
Kashmir Granite	Universal		•								•	•	•	0	0
Light Olive	Pearl		•								•	•	•	0	0
Light Walnut	Pearl		•		•	•	•	•	•	•	•	•	•	•	•
Luxor	Sparkle		•		•	•	•	•	•	•				•	0
Murano	Pearl		•								•	•	•	0	0
Nakuru Wenge	Pearl		•								•	•	•	•	0
Natural Walnut	Natural			•	•	•	•	•	•	•				0	0
Ocean Wood	Ridged		•								•	•	•	•	0
Oriental Block	Universal		•								•	•	•	•	•
Pecan Marble	Slate 2		•								•	•	•	0	0
Plum	Universal		•								•	•	•	•	0
Polar White	Universal		•		•	•	•							0	0
Primrose	Pearl		•								•	•	•	0	0
Roundstone	Pearl		•		•	•	•	•	•	•				0	0
Rustinburg	Sparkle		•		•	•	•	•	•	•				0	0
Silver Glass	Glass			•	•	•	•	•	•	•				•	•
Tan Brown	Etchings			•	•	•	•	•	•	•				0	0
Tawny Granite	Crystal		•		•	•	•	•	•	•	•	•	•	0	0
Tivoli Stone	Gloss			•	•	•	•	•	•	•				0	0
Travertine	Universal		•		•	•	•		•	•	•	•	•	•	0
	Woodgrain		•											•	•



# **Creative Worktop Solutions**

### **Contact Us:**

Topform Limited Tubber Road Gort Co. Galway Ireland

T: +353 (0)91 631616 F: +353 (0)91 631619 E: sales@topform.ie

www.topform.ie

Recommended Distributor

FREEPHONE **1800 947 000** 

